

Shinjuku is a district actively bustling with people and information.

Shiniuku Washington Hotel is located to the south of the Tokyo Metropolitan Government Building, in the center of the skyscrapers in new downtown Tokyo. As the heart of the capital Tokyo, Shinjuku is constantly changing. It is the best access point as a base for business, gathering information, sightseeing, and shopping.



Airport Limousine (Reservations are required)

- •Narita Airport ⇔ Shinjuku Washington Hotel TIME:About 120~150mins
- Haneda Airport ⇔ Shinjuku Washington Hotel TIME: About 60~85mins
- *The travel time varies depending on the route taken and actual traffic conditions.

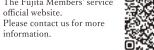
Shinjuku WE Bus

- •Shinjuku station West Exit in front of ⇔ Shinjuku Washington Hotel Keio Department Store (bus stop No.21) FARE: ¥100 *Operates at interval of 15 minutes
- ★The operation status of public transportation is subject to change. Please be sure to check the latest information.

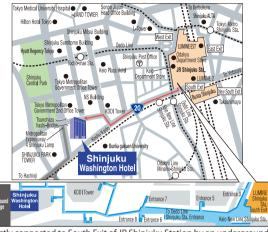


Fuiita Kanko Group Membership Program The Fujita Members

The Fuiita Members' service official website.







Directly connected to South Exit of JR Shinjuku Station by an underground passage (One Day Street/6:00 - 22:45), you can easily visit our hotel without getting wet in the rain.

W SHINJUKU WASHINGTON HOTEL

Main Building - Annex Building 3-2-9, Nishishinjuku, Shinjuku-ku, TOKYO 160-8336


TEL:03-3343-3111 FAX:03-3342-2575 [RESERVATION] TEL:03-3343-0489 shinjuku.washington-hotels.jp

















(III) WASHINGTON HOTEL

SENDAL YAMAGATA NANOKAMACHI YAMAGATAEKI NISHIGUCHI AIZUWAKAMATSU KORIYAMA IWAKI SHINJUKU AKIHABARA TOKYO BAY ARIAKE TACHIKAWA YOKOHAMA SAKURAGICHO URAWA KISARAZU TSUBAMESANJO KANSAI AIRPORT KANSAI AIRPORT IZUMIOTSU TAKARAZUKA HIROSHIMA CANAL CITY FUKUOKA SASEBO

HOTEL GRACERY

SAPPORO GINZA TAMACHI ASAKUSA SHINJUKU KYOTO SANJO OSAKA NAMBA NAHA SEOUL TAIPEI

WHG GROUP HOTEL HOTEL FUJITA FUKUI The carrying contents are the one current as of October, 2022.









Main: Single room

Annex : Superior single room

Enjoy your stay with the ultimate experience of comfort.

Comfortable rooms with original slumberland's bed delighted for a pleasant and relaxing stay.



Self Check-in/Check-out Machine

Automated Lockers for Guests

- ■Room Main:1,280 🖃 😝 Annex:337 😝 There is a ladies floor.
- ■Check-in time 14:00 Check-out time 11:00
- ■Number of car -park: 160(pay-parking)
- Bath
- ■Toilet with washer
- Television
- Humidified air purifier (Some rooms: Nanoe installation)
- •High-speed internet circuit (Wired Lan & WiFi)
- ***PC corner (Fee)** Annex only
- Refrigerator
- Hair dryer
- Electric Pot
- Video on demand
- Main 1F Convenience store

We hope to cater to the needs of each and every one of our guests and make sure everyone can have a wonderful and memorable time at our hotel.

Relax in an elegant space boasting spectacular night views





Manhattan Table
GRILL&DINING
Main 255

Savor to your heart's content dishes grilled at the teppanyaki counter with our chefs' expert teppan skills.



ANNEX 1F Steak & Shabu-Shabu Fujita

An environmentally friendly and sustainable setting where guests can relax in an open space



BARON Café & Bar

Main 3F

**The restaurant's operating hours and breakfast availability are subject to change in view of prevailing COVID-19 safety precautions. Please check with our staff for more information when placing your reservation.